Claritas Net Worth Distributions 2024 | Overview



Trade Area: 9710 Scranton Rd - 1 mi.

TOTAL HOUSEHOLDS

AVERAGE HOUSEHOLD NET WORTH

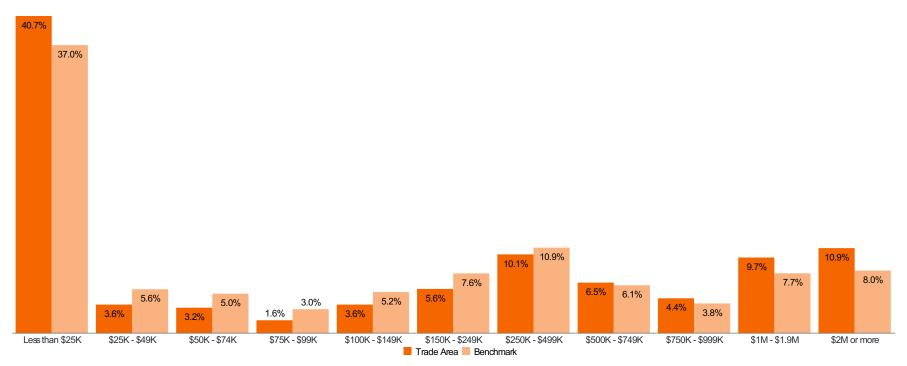
MEDIAN HOUSEHOLD NET WORTH

248

\$956,582

\$111,349

NET WORTH DISTRIBUTIONS



Benchmark: USA

Claritas Net Worth Distributions 2029 | Overview



Trade Area: 9710 Scranton Rd - 1 mi.

TOTAL HOUSEHOLDS

AVERAGE HOUSEHOLD NET WORTH

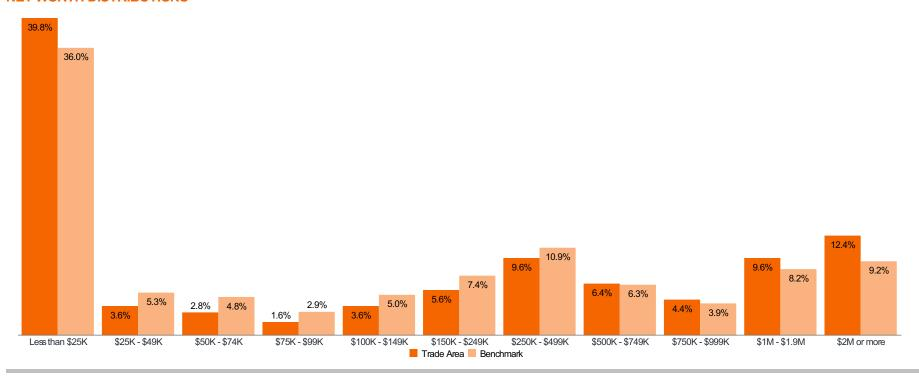
MEDIAN HOUSEHOLD NET WORTH

249

\$1,040,872

\$127,686

NET WORTH DISTRIBUTIONS



Benchmark: USA

Claritas Net Worth Distributions | 2024 vs 2029



Trade Area: 9710 Scranton Rd - 1 mi.

2024

Total Households: 248

Average Household Net Worth: \$956,582

Median Household Net Worth: \$111,349

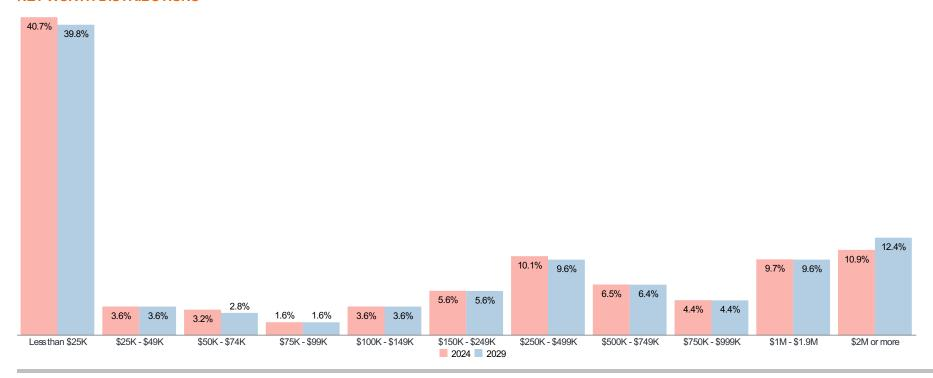
2029

Total Households: 249

Average Household Net Worth: \$1,040,872

Median Household Net Worth: \$127,686

NET WORTH DISTRIBUTIONS*



Benchmark: USA

^{*} Color displayed in bar chart refers to the index value.

Claritas Net Worth Distributions 2024 | Overview



Trade Area: 9710 Scranton Rd - 3 mi.

TOTAL HOUSEHOLDS

AVERAGE HOUSEHOLD NET WORTH

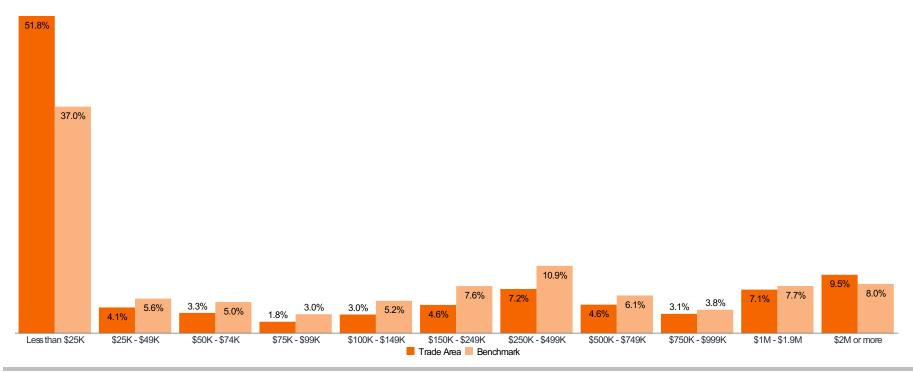
MEDIAN HOUSEHOLD NET WORTH

33,097

\$801,854

\$25,000

NET WORTH DISTRIBUTIONS



Benchmark: USA

Claritas Net Worth Distributions 2029 | Overview



Trade Area: 9710 Scranton Rd - 3 mi.

TOTAL HOUSEHOLDS

AVERAGE HOUSEHOLD NET WORTH

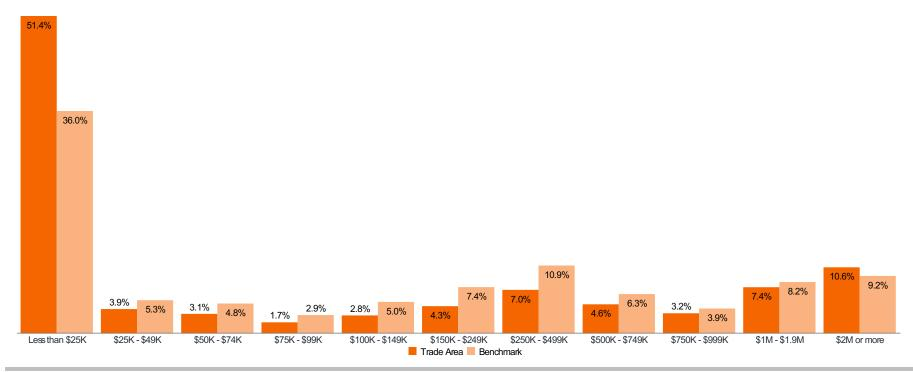
MEDIAN HOUSEHOLD NET WORTH

34,000

\$882,831

\$25,000

NET WORTH DISTRIBUTIONS



Benchmark: USA

Claritas Net Worth Distributions | 2024 vs 2029



Trade Area: 9710 Scranton Rd - 3 mi.

2024

Total Households: 33,097

Average Household Net Worth: \$801,854

Median Household Net Worth: \$25,000

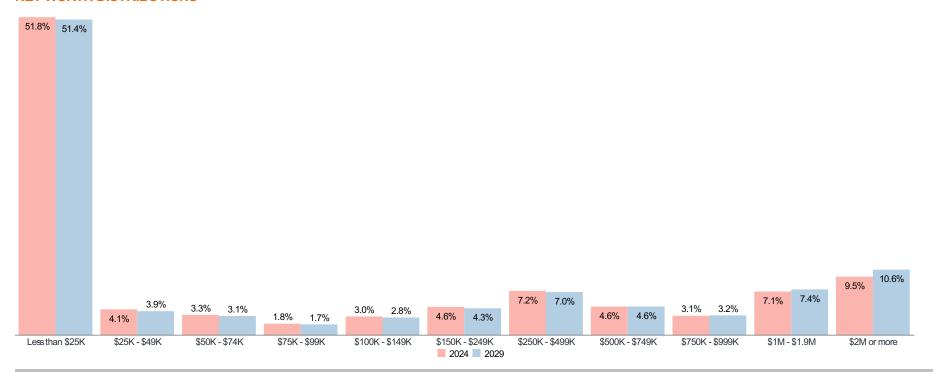
2029

Total Households: 34,000

Average Household Net Worth: \$882,831

Median Household Net Worth: \$25,000

NET WORTH DISTRIBUTIONS*



Benchmark: USA

^{*} Color displayed in bar chart refers to the index value.

Claritas Net Worth Distributions 2024 | Overview



Trade Area: 9710 Scranton Rd - 5 mi.

TOTAL HOUSEHOLDS

AVERAGE HOUSEHOLD NET WORTH

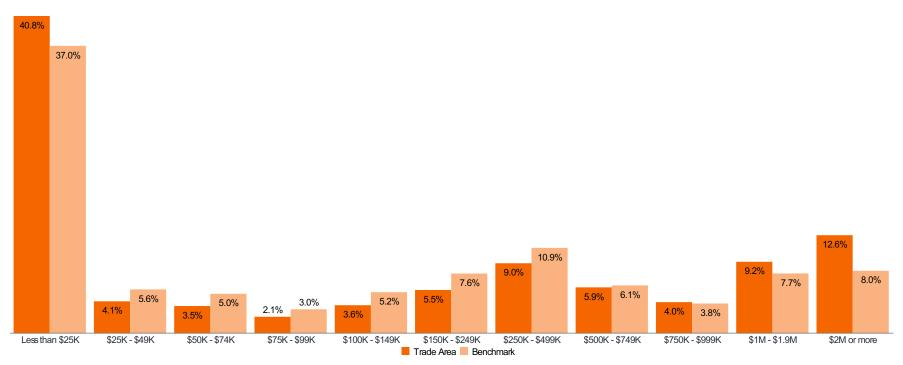
MEDIAN HOUSEHOLD NET WORTH

86,266

\$1,053,293

\$94,409

NET WORTH DISTRIBUTIONS



Benchmark: USA

Claritas Net Worth Distributions 2029 | Overview



Trade Area: 9710 Scranton Rd - 5 mi.

TOTAL HOUSEHOLDS

AVERAGE HOUSEHOLD NET WORTH

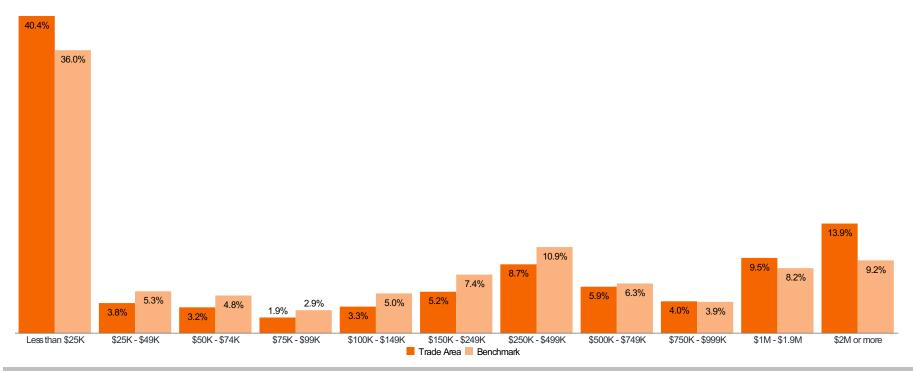
MEDIAN HOUSEHOLD NET WORTH

87,945

\$1,147,511

\$109,002

NET WORTH DISTRIBUTIONS



Benchmark: USA

Claritas Net Worth Distributions | 2024 vs 2029



Trade Area: 9710 Scranton Rd - 5 mi.

2024

Total Households: 86,266

Average Household Net Worth: \$1,053,293

Median Household Net Worth: \$94,409

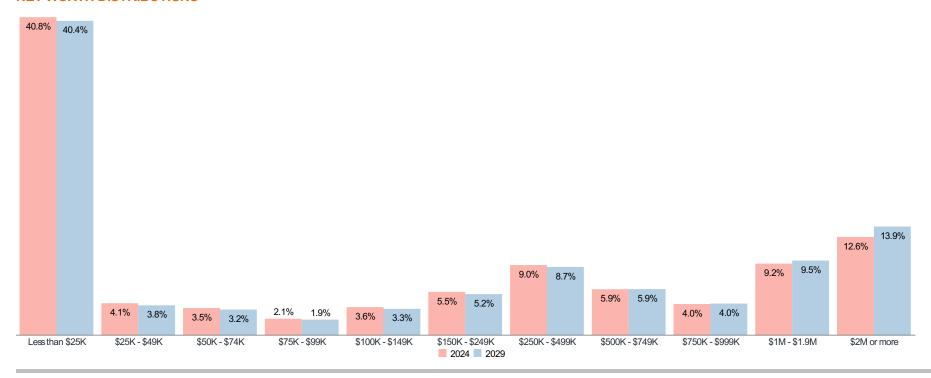
2029

Total Households: 87,945

Average Household Net Worth: \$1,147,511

Median Household Net Worth: \$109,002

NET WORTH DISTRIBUTIONS*



Benchmark: USA

^{*} Color displayed in bar chart refers to the index value.

Report Details

Name: Claritas Net Worth Distributions 2024

Date / Time: 3/6/2024 8:35:16 PM

Workspace Vintage: 2024

Trade Area

Name	Level	Geographies
9710 Scranton Rd - 1 mi.		N/A
9710 Scranton Rd - 3 mi.		N/A
9710 Scranton Rd - 5 mi.		N/A

Benchmark

Name	Level	Geographies
USA	Entire US	United States

DataSource

Product	Provider	Copyright
Claritas Net Worth Distributions - 2024 Distributions and 2029 Projections	Claritas	©Claritas, LLC 2024 (https://claritas.easpotlight.com/Spotlight/About